



Digital Multifunctional System



Future-proof the way you work



Unified Cloud Connection (option)

You only need to sign in once to connect to multiple cloud services, such as Microsoft Teams, from the MFP. Applications can also be easily downloaded from the cloud. Updates are clearly displayed, so you're always using the latest version of services.

Solid Security

The MFP has multiple levels of security to keep the device—and your precious data—secure. When booting up, the MFP checks for any anomalies in the BIOS firmware. If it finds a problem, it aborts the startup. If there are other firmware-related issues, the MFP will attempt recovery to protect the system. You can also install optional software to prevent attacks on devices connected to the MFP.

Link Mobile Devices

Mobile devices installed with the Sharpdesk Mobile application^{*1} can connect directly to the MFP for printing or downloading scanned data. The MFP can also be equipped with AirPrint and the Sharp Print Service Plugin. It's a smoother way to get the job done.

Wireless LAN Connection (option)

The MFP works with the 5 GHz band. This ensures minimal radio interference and stable high-speed communications. The MFP also supports Wi-Fi Protected Setup[™]. This makes it easy to connect the MFP to a secure wireless LAN without having to enter an SSID and security key.

All the Needed Finishing Options

The MFP meets all common office needs with a variety of finishing options. Its folding unit handles various types of folds without taking up much space—it attaches to the MFP's paper output section. You get seamless output from printing to finishing.

smart business partner

10.1-Inch Full-Flat Touchscreen

With a variety of functions accessible via simple, intuitive icons, MFP operation is smooth and easy.

On-Screen System Information

The control panel shows the state of your MFP, displaying current operation and notifications for things like paper, toner, and maintenance.

Speedy RSPF

The RSPF (reversing single pass feeder) efficiently feeds in either one- or two-sided originals—in batches of up to 100 sheets. With scanning speeds of up to 80 opm^{*2} (one-sided), the MFP can complete large jobs with ease and efficiency.

Smart Scanning

Simply tap the Auto Set button and the MFP will automatically determine the optimal resolution, gradation, and compression rate for your scan jobs. It also automatically reorients pages right side up (option) and corrects any skewed sheets.

Eco-Friendly Design

Despite its many functions, this MFP achieves superb energy efficiency. For example, the use of low-temperature-fusing toner results in vastly reduced energy consumption for the MFP.

Remote Firmware Updates

The MFP's firmware can be remotely updated—without the need for service operation—via a firmware update service. That way you're always using the latest system for your MFP.

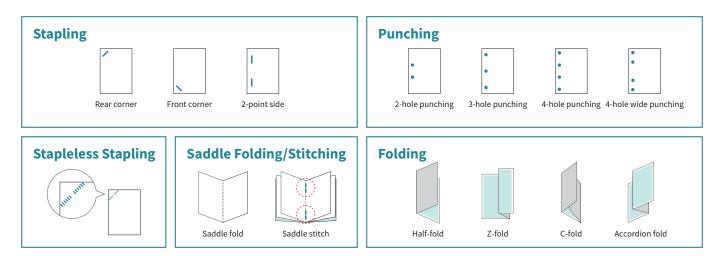
*1: Availability varies by country/region. *2: Originals per minute; when feeding A4 (8 1/2" x 11") sheets.

PROFESSIONAL-QUALITY IN-LINE FINISHING OPTIONS

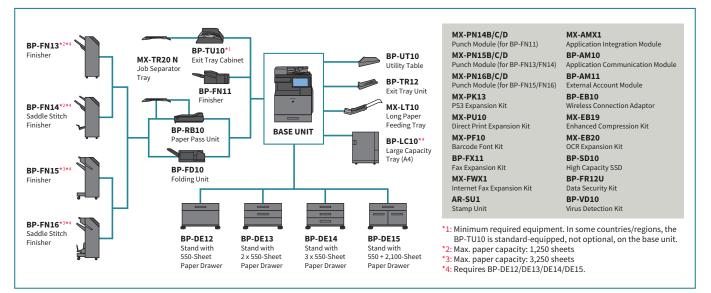
A range of finishing options work to automate time-consuming finishing tasks. Options are available to suit a variety of workplaces and applications.

		BP-FD10 Folding Unit	BP-FN11 Finisher	BP-FN13 Finisher	BP-FN13 Finisher	BP-FN14 Saddle Stitch Finisher	BP-FN14 Saddle Stitch Finisher	BP-FN15 Finisher	BP-FN15 Finisher	BP-FN16 Saddle Stitch Finisher	BP-FN16 Saddle Stitch Finisher
					+		+		+		+
					BP-FD10 Folding Unit		BP-FD10 Folding Unit		BP-FD10 Folding Unit		BP-FD10 Folding Unit
Features	Stapling		√	✓	✓	✓	✓	√	✓	√	√
	Stapleless stapling		√					√	√	√	\checkmark
	Manual stapling		√					√	√	√	√
	Punching*1		√	√	1	√	1	√	√	√	√
	Saddle folding					√	√			√	√
	Saddle stitching					√	1			√	√
	Half-folding	✓			1		√		√		√
	Z-folding	√			√		1		√		√
	Z-folding + Stapling								√		√
	C-folding	√			1		1		√		√
	Accordion folding	√			√		√		√		√
Paper capacity*2	Finisher trays*3	-	500 sheets	1,250 sheets	1,250 sheets	1,250 sheets	1,250 sheets	3,250 sheets	3,250 sheets	3,250 sheets	3,250 sheets
	Folding unit tray	200 sheets	-	-	100 sheets	-	100 sheets	-	100 sheets	-	100 sheets

*1: Requires optional punch module. *2: A4 (8 1/2" x 11"), 80 g/m². *3: Max. paper capacity of the finisher including the top tray.



SYSTEM CONFIGURATION



SPECIFICATIONS FOR OPTIONAL EQUIPMENT

MX-TR20 N Job Separator Tray

Paper size	A3W to A6*1 (12" x 18" to 5 1/2" x 8 1/2"*2)
Paper capacity	100 sheets
BP-TR12 Exit Tray Unit	
Paper size	A3W to A6 ^{*1} (12" x 18" to 5 ¹ / ₂ " x 8 ¹ / ₂ "* ²)

Paper size Non offset A3W to A6^{*1} (12" x 18" to 5 ¹/₂" x 8 ¹/₂"*2) Offset/staple A3 to B5^{*3} (11" x 17" to 8 ¹/₂" x 11") A3 to B5^{*4} (11" x 17", 8 ¹/₂" x 11"*³) Stapleless staple Paper capacity Non offset 500 sheets (A4, B5, A5) 250 sheets (A3W A3 B4 A6*1) Offset 500 sheets (A4, B5*3), 250 sheets (A3, B4) Staple 30 sets or 500 sheets (A4, B5*3) 30 sets or 250 sheets (A3, B4) Stapleless staple 30 sets Stapling capacity Staple 50 sheets (A4, B5*3), 30 sheets (A3, B4) Stapleless staple 10 sheets $^{\star 5}$ (A4 $^{\star 3},$ B5 $^{\star 3}$), 5 sheets $^{\star 6}$ (A3, B4) Manual staple Total paper thickness 4 mm or less (40 sheets) Staple position Staple mode 3 locations (front, rear, or 2-point stapling) Stapleless staple mode 1 location (rear) Manual staple mode 1 location

BP-FN13 Finisher

Paper size	Non offset	A3W to A6*1 (12" x 18" to 5 1/2" x 8 1/2"*2)
	Offset	A3W to A5 (12" x 18" to 5 1/2" x 8 1/2"*2)
	Staple	A3W to B5 (12" x 18" to 7 1/4" x 10 1/2"*1)
Paper capacity	Finisher tray (Non offset)	1,000 sheets (A4*3)
		500 sheets (A3W, A3, B4, A4*1, B5, A5, A6*1)
	(Offset)	1,000 sheets (A4*3)
		500 sheets (A3W, A3, B4, A4*1, B5, A5)
	(Staple)	100 sets or 1,000 sheets (A4*3)
		50 sets or 500 sheets (A3W, A3, B4, A4*1, B5)
	Top tray	250 sheets (A4, B5, A5, A6*1)
		50 sheets (A3W, A3, B4)
Stapling capaci	ty	50 sheets (A4, B5), 30 sheets (A3W, A3, B4)
Staple position		3 locations (front, rear, or 2-point stapling)

BP-FN14 Saddle Stitch Finisher

Paper size	Non offset	A3W to A6*1 (12" x 18" to 5 1/2" x 8 1/2"*2)
	Offset	A3W to A5 (12" x 18" to 5 1/2" x 8 1/2"*2)
	Staple	A3W to B5 (12" x 18" to 7 ¹ / ₄ " x 10 ¹ / ₂ "*1)
Paper capacit	y Finisher tray (Non offset)	1,000 sheets (A4*3)
		500 sheets (A3W, A3, B4, A4*1, B5, A5, A6*1)
	(Offset)	1,000 sheets (A4*3)
		500 sheets (A3W, A3, B4, A4*1, B5, A5)
	(Staple)	100 sets or 1,000 sheets (A4*3)
		50 sets or 500 sheets (A3W, A3, B4, A4*1, B5)
	Top tray	250 sheets (A4, B5, A5, A6*1)
		50 sheets (A3W, A3, B4)
	Saddle stitch tray	7 sets of 11–15 sheets, 10 sets of 6–10 sheets,
		20 sets of 1–5 sheets
Stapling capa	city	50 sheets (A4, B5), 30 sheets (A3W, A3, B4)
Staple positio	'n	3 locations (front, rear, or 2-point stapling)

BP-FN15 Finisher

Paper size	Non offset	A3W to A6 ^{*1} (12" x 18" to 5 ¹ / ₂ " x 8 ¹ / ₂ "* ²)
	Offset/staple	A3 to B5*3 (11" x 17" to 8 1/2" x 11")
	Stapleless staple	A3, A4*3 (11" x 17", 8 1/2" x 11"*3)
Paper capacity	Finisher tray (Non offset)	3,000 sheets (A4*3, B5*3)
		1,500 sheets (A3W, A3, B4, A4*1, B5*1, A5)
		750 sheets (A6*1)
	(Offset)	3,000 sheets (A4*3, B5*3)
		1,500 sheets (A3, B4, A4*1)
	(Staple)	200 sets or 3,000 sheets (A4*3, B5*3)
		100 sets or 1,500 sheets (A3, B4, A4*1)
	(Stapleless staple)	200 sets (A4*3), 100 sets (A3)
	Top tray	250 sheets (A4*³, B5*³, A5)
		125 sheets (A3W, A3, B4, A4*1, B5*1)
Stapling capacity	Staple	65 sheets (A4*3, B5*3), 30 sheets (A3, B4, A4*1)
	Stapleless staple	10 sheets*5 (A4*3), 5 sheets*6 (A3)
	Manual staple	Total paper thickness 9 mm or less (65 sheets)
Staple position	Staple mode	3 locations (front, rear, or 2-point stapling)
	Stapleless staple mode	1 location (rear)
	Manual staple mode	1 location

BP-FN16 Saddle Stitch Finisher

	ate stiten i misher	
Paper size	Non offset	A3W to A6 ^{*1} (12" x 18" to 5 ¹ / ₂ " x 8 ¹ / ₂ "* ²)
	Offset/staple	A3 to B5 ^{*3} (11" x 17" to 8 ¹ / ₂ " x 11")
	Stapleless staple	A3, A4*3 (11" x 17", 8 1/2" x 11"*3)
Paper capacity	Finisher tray (Non offset)	3,000 sheets (A4*3, B5*3)
		1,500 sheets (A3W, A3, B4, A4*1, B5*1, A5)
		750 sheets (A6*1)
	(Offset)	3,000 sheets (A4*3, B5*3)
		1,500 sheets (A3, B4, A4*1)
	(Staple)	200 sets or 3,000 sheets (A4*3, B5*3)
		100 sets or 1,500 sheets (A3, B4, A4*1)
	(Stapleless staple)	200 sets (A4*3), 100 sets (A3)
	Top tray	250 sheets (A4*3, B5*3, A5)
		125 sheets (A3W, A3, B4, A4*1, B5*1)
	Saddle stitch tray	10 sets of 11–20 sheets, 15 sets of 6–10 sheets,
		25 sets of 1–5 sheets
Stapling capacity	Staple	65 sheets (A4* ³ , B5* ³), 30 sheets (A3, B4, A4* ¹)
	Stapleless staple	10 sheets*5 (A4*3), 5 sheets*6 (A3)
	Manual staple	Total paper thickness 9 mm or less (65 sheets)
Staple position	Staple mode	3 locations (front, rear, or 2-point stapling)
	Stapleless staple mode	1 location (rear)
	Manual staple mode	1 location

Punch Modules

Model name	For BP-FN11	MX-PN14B*7	MX-PN14C*8	MX-PN14D
	For BP-FN13/FN14	MX-PN15B*7	MX-PN15C*8	MX-PN15D
	For BP-FN15/FN16	MX-PN16B*7	MX-PN16C*8	MX-PN16D
Number of holes		2 or 3	2 or 4	4 (wide)
Paper weight			55 to 256 g/m ² *9)

BP-FD10 Folding Unit

Folding mode		Z-fold, C-fold, Accordion-fold, Half-fold
Paper size	Z-/Half-fold	A3, B4, A4*1
		(11" x 17", 8 ¹ / ₂ " x 14", 8 ¹ / ₂ " x 13 ² / ₅ ", 8 ¹ / ₂ " x 11"*1)
	C-/Accordion-fold	A3, A4*1
		$(11" \times 17", 8^{1}/{2"} \times 14", 8^{1}/{2"} \times 13^{2}/{5"}, 8^{1}/{2"} \times 11"*1)$
Paper capacity	Not folded	200 sheets
	Folded	20 sheets ^{*10}

BP-DE12 Stand with 550-Sheet Paper Drawer

Paper size	A3W to A5 ^{*1} (12" x 18" to 5 ¹ / ₂ " x 8 ¹ / ₂ "* ²)
Paper capacity	550 sheets

BP-DE13 Stand with 2 x 550-Sheet Paper Drawer

Paper size	Upper and lower tray	A3W to A5 ^{*1} (12" x 18" to 5 ¹ / ₂ " x 8 ¹ / ₂ "* ²)
Paper capacity	Upper and lower tray	550 sheets each

BP-DE14 Stand with 3 x 550-Sheet Paper Drawer

Paper size	Upper/middle/lower tray	A3W to A5 ^{*1} (12" x 18" to 5 ¹ / ₂ " x 8 ¹ / ₂ "* ²)
Paper capacity	Upper/middle/lower tray	550 sheets each

BP-DE15 Stand with 550 + 2,100-Sheet Paper Drawer

		•
Paper size	Upper tray	A3W to A5 ^{*1} (12" x 18" to 5 ¹ / ₂ " x 8 ¹ / ₂ "* ²)
	Lower right tray	A4*3, B5*3 (8 1/2" x 11"*3)
	Lower left tray	A4*3 (8 1/2" x 11"*3)
Paper capacity	Upper tray	550 sheets
	Lower right tray	900 sheets
	Lower left tray	1,200 sheets

BP-LC10 Large Capacity Tray

Paper size	A4*3, B5*3 (8 1/2" x 11"*3)
Paper capacity	3,000 sheets

MX-LT10 Long Paper Feeding Tray

Paper size	Width	90 to 320 mm
	Length	458 to 1,300 mm
Paper capacity		1 sheet

Note: All specifications relating to paper capacity refer to 80 $g/m^2\, paper.$

*1: Short-edge feeding. *2: Short-edge feeding for 7 ¹/₄" x 10 ¹/₂" and 5 ¹/₂" x 8 ¹/₂" paper. *3: Long-edge feeding. *4: Long-edge feeding for A4 and B5 paper. *5: Guaranteed stapleable weight is up to 64 g/m² (8 sheets up to 81.4 g/m² and 6 sheets up to 105 g/m²). *6: Guaranteed stapleable weight is up to 64 g/m² (4 sheets up to 81.4 g/m² and 3 sheets up to 105 g/m²). *7: Accepts North American paper sizes. *8: Accepts ISO-standard paper sizes. *9: Guaranteed punchable weight is 60 to 128 g/m². *10: When used with a finisher, 30 Z- or half-folded sheets (A3 and B4). These sheets are ejected from the finisher.

SPECIFICATIONS

Copier Original paper size

Resolution

Gradation

Zoom range

Scanner

Scan method

Scan speed*9

Resolution

File formats

Scan destinations

Long-edge feeding.

Including protuberances

environment

. 512 GB.

*2:

*3:

*4: switch.

*8:

Preset copy ratios

First copy time*8

Continuous copy

Type Engine speed	Desktop A4 (8 ¹ / ₂ " x 11")* ¹ : Max. 45 ppm A3 (11" x 17"): Max. 21 (20) ppm A3W: Max. 19 ppm
Control panel display	10.1-inch colour LCD touchscreen
Paper size	Max. A3W (12" x 18"), min. A6 (5 1/2" x 8 1/2")*2
Paper capacity	Standard: 650 sheets
(80 g/m ²)	(550-sheet tray and 100-sheet bypass tray)
	Maximum: 6,300 sheets
	(650 sheets & optional 550 + 2,100-sheet tray and 3,000-sheet tray)
Paper weight	Tray: 60 g/m ² to 300 g/m ² (16 lbs bond to 110 lbs cover)
	Bypass tray: 55 g/m ² to 300 g/m ²
	(13 lbs bond to 110 lbs cover)
Warm-up time* ³	14 sec.*4
Memory	Standard: 5 GB (copy/print shared) 128 GB SSD*5
	Option: 512 GB*5*6
Power requirements	Rated local AC voltage ±10%, 50/60 Hz
Power consumption	Max. 1.84 kW (220 V to 240 V)
Dimensions (W x D x H)*7	608 x 653 x 829 mm (23 ¹⁵ / ₁₆ " x 25 ²³ / ₃₂ " x 32 ⁴¹ / ₆₄ ")
Weight (approx.)	64 kg (141.1 lbs)

Max. A3 (11" x 17")

Max. 9,999 copies

Print: 600 x 600 dpi,

Equivalent to 256 levels

Push scan (via control panel)

USB drive/local drive

In a standard measurement environment. May vary depending on operating conditions and

When starting the MFP via the power button. 25 seconds when starting via the main power

*6: Replacing the standard-equipped SSD with the optional BP-SD10 increases storage capacity to

Long-edge feeding of A4 (8 1/2" x 11") sheets from 1st paper tray, using document glass, MFP in fully ready condition. May vary depending on operating conditions and environment. Based on Sharp's A4 standard chart, using document feeder, long-edge feeding, one-sided scanning, and factory default settings. Scan speed will vary depending on the type of document and the scan settings.

Only short-edge feeding can be used with A6 and 5 1/2" x 8 1/2" paper.

Storage capacity depends on procurement and sourcing status.

Scan: 600 x 600 dpi, 600 x 400 dpi

9,600 (equivalent) x 600 dpi (depending on copy mode)

Metric: 10 ratios (5R/5E), inch: 8 ratios (4R/4E)

Pull scan (TWAIN-compliant application)

Push scan: 100, 150, 200, 300, 400, 600 dpi Pull scan: 75, 100, 150, 200, 300, 400, 600 dpi

Colour & B/W: Max. 80 originals/min.

25% to 400% (25% to 200% using RSPF) in 1% increments

50 dpi to 9,600 dpi via user setting*10

TIFF, PDF, PDF/A-1a*11, PDF/A-1b, encrypted PDF, XPS,

compact PDF*12*13, JPEG*12, searchable PDF*11, OOXML (pptx, xlsx, docx)*11, text (TXT [UTF-8])*11, rich text (RTF)*11

Email/desktop*14/FTP server/network folder (SMB)/

4.5 sec.

Document Filing	
Document filing capacity ^{*15}	[Standard] Main and custom folders: Max. 5,000 pages or 500 files Quick file folder: Max. 5,000 pages or 500 files [Option] Main and custom folders: Max. 20,000 pages or 3,000 files Quick file folder: Max. 10,000 pages or 1,000 files
Stored jobs*16	Copy, print, scan, fax
Storage folders	Quick file folder, main folder, custom folder (max. 1,000 folders)
Printer	

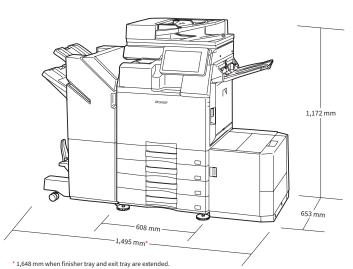
Resolution Interface	600 x 600 dpi, 9,600 (equivalent) x 600 dpi USB 2.0 (host, high-speed), USB 3.0 (host, super speed), 10Base-T/100Base-TX/100Base-T, wireless LAN (IEEE 802.11 a/b/g/n/ac) ^{*17}
Supported OS ^{*18}	Windows Server 2012, Windows Server 2012 R2, Windows Server 2016, Windows Server 2019, Windows 8.1, Windows 10, Windows 11, Mac OS 10.10, 10.11, 10.12, 10.13, 10.14, 10.15, 11, 12
Network protocols	TCP/IP
Printing protocols	LPR, Raw TCP (port 9100), POP3 (email printing), HTTP, FTP for downloading print files, IPP, IPP Everywhere, SMB, WSD
PDL	Standard: PCL 6 emulation Option: Adobe PostScript 3
Available fonts	80 fonts for PCL, 139 fonts for Adobe PostScript 3

Facsimile (requires optional BP-FX11)

Compression method Communication protocol Transmission time Modem speed Transmission resolution	MH/MR/MMR/JBIG Super G3/G3 Less than 3 seconds ^{*19} 33,600 bps to 2,400 bps with automatic fallback From Standard (203.2 x 97.8 dpi) to Ultra Fine (406.4 x 391 dpi)
Recording size	A3 to A5 (11" x 17" to 5 ¹ /2" x 8 ¹ /2")
Memory	4 GB (built-in)
Greyscale levels	Equivalent to 256 levels

Design and specifications are subject to change without prior notice.

 Microsoft Teams, Windows, and Windows Server are trademarks of the Microsoft group of companies. AirPrint and Mac are trademarks of Apple Inc., registered in the US and other countries. Wi-Fi Protected Setup is a trademark of Wi-Fi Alliance®. PCL is a registered trademark of Hewlett-Packard Company. Adobe and PostScript are either registered trademarks or trademarks of Adobe in the US and/or other countries. All other brand names and product names may be trademarks or registered trademarks of their respective owners.



Shown with optional equipment.

Distributed by:

*12: Colour/greyscale only. *13: Requires optional MX-EB19. Requires Network Scanner Tool Lite. Storage capacity will vary depending on the type of document and the scan settings. *16: Some features require optional equipment. *17: Requires optional BP-EB10. Availability of this option varies by country/region. *18: Mac OS requires optional MX-PK13. *19: Based on Sharp's standard chart with approx. 700 characters (A4 or 8 $^1\!/\!$ x 11" long-edge

*10: Resolution will vary depending on the size of the scanned area.
 *11: Requires optional MX-EB20.

feeding) at standard resolution in Super G3 mode, 33,600 bps, JBIG compression.

SHARP